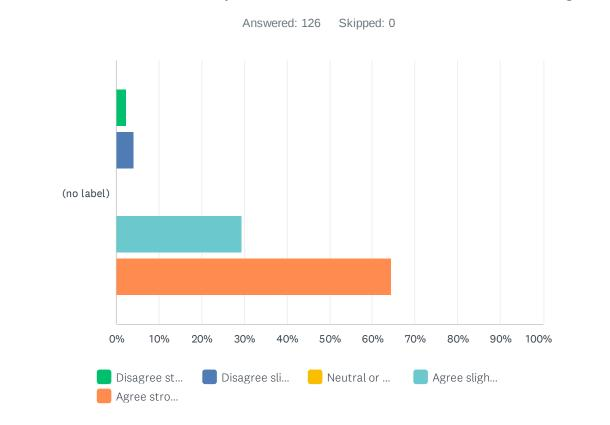
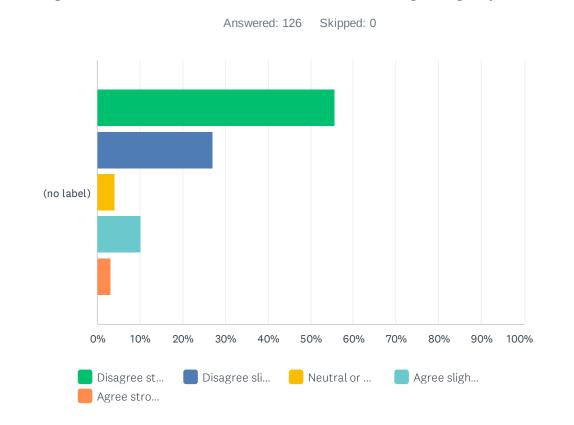
Q1 Treatment should be prioritized over incarceration for drug users.



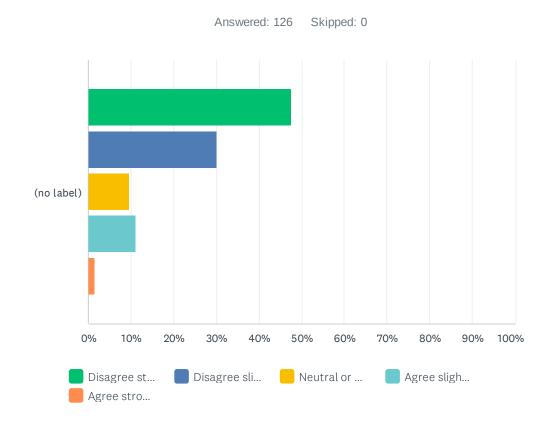
	DISAGREE STRONGLY	DISAGREE SLIGHTLY	NEUTRAL OR NO OPINION	AGREE SLIGHTLY	AGREE STRONGLY	TOTAL	WEIGHTED AVERAGE
(no Iabel)	2.38% 3	3.97% 5	0.00% 0	29.37% 37	64.29% 81	126	4.49

Q2 Drug addiction should be dealt with through legal punishment.

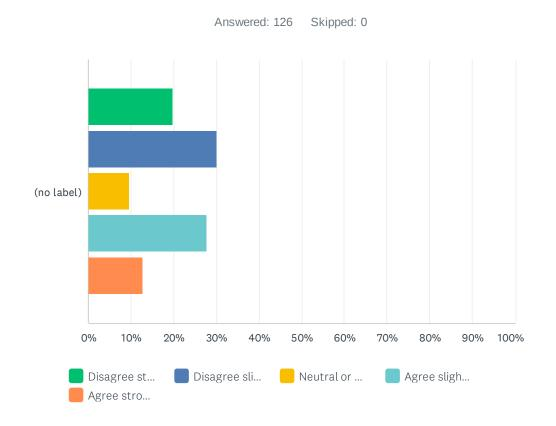


	DISAGREE STRONGLY	DISAGREE SLIGHTLY	NEUTRAL OR NO OPINION	AGREE SLIGHTLY	AGREE STRONGLY	TOTAL	WEIGHTED AVERAGE
(no label)	55.56% 70	26.98% 34	3.97% 5	10.32% 13	3.17% 4	126	1.79

Q3 Including harm reduction education in school curricula sends the message that hard drug use is acceptable.



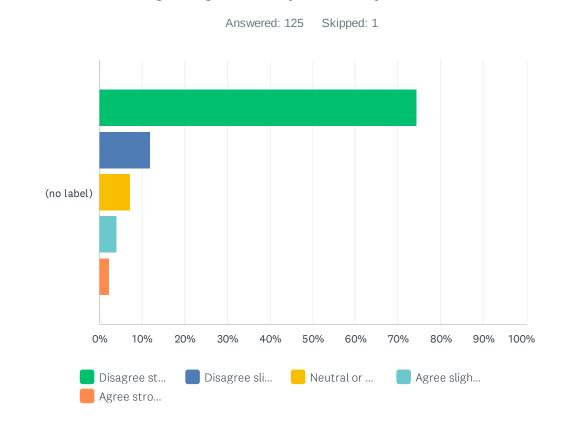
	DISAGREE STRONGLY	DISAGREE SLIGHTLY	NEUTRAL OR NO OPINION	AGREE SLIGHTLY	AGREE STRONGLY	TOTAL	WEIGHTED AVERAGE
(no label)	47.62% 60	30.16% 38	9.52% 12	11.11% 14	1.59% 2	126	1.89



Q4 Safe injection sites make neighbourhoods unsafe.

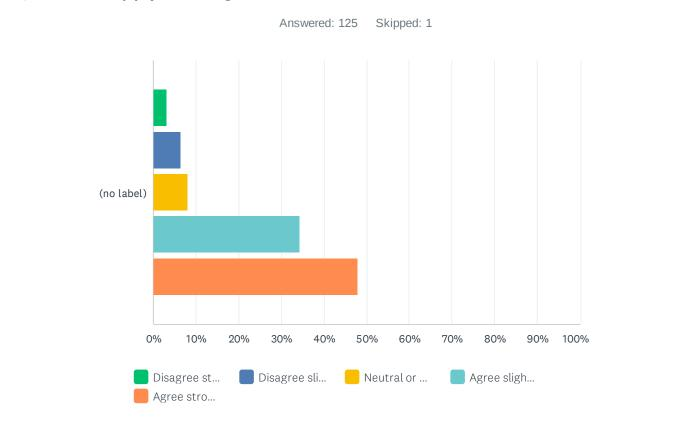
	DISAGREE STRONGLY	DISAGREE SLIGHTLY	NEUTRAL OR NO OPINION	AGREE SLIGHTLY	AGREE STRONGLY	TOTAL	WEIGHTED AVERAGE
(no label)	19.84% 25	30.16% 38	9.52% 12	27.78% 35	12.70% 16	126	2.83

Q5 Decriminalizing drugs takes jobs away from law enforcement.

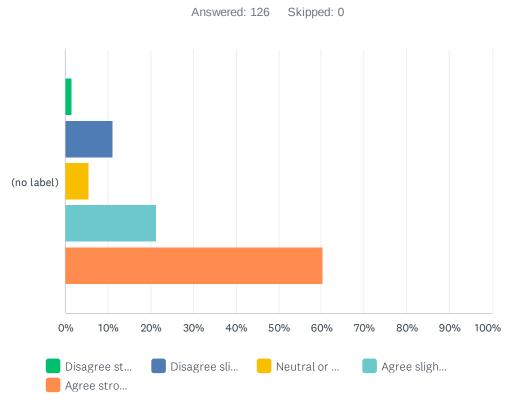


	DISAGREE STRONGLY	DISAGREE SLIGHTLY	NEUTRAL OR NO OPINION	AGREE SLIGHTLY	AGREE STRONGLY	TOTAL	WEIGHTED AVERAGE
(no label)	74.40% 93	12.00% 15	7.20% 9	4.00% 5	2.40% 3	125	1.48

Q6 Safe supply strategies will not work unless followed with treatment.

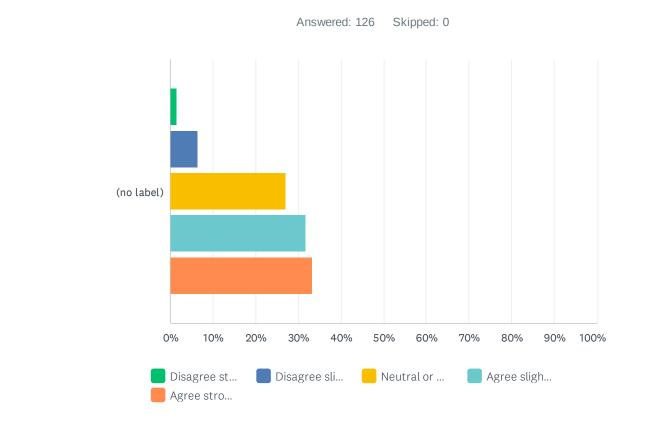


	DISAGREE STRONGLY	DISAGREE SLIGHTLY	NEUTRAL OR NO OPINION	AGREE SLIGHTLY	AGREE STRONGLY	TOTAL	WEIGHTED AVERAGE
(no label)	3.20% 4	6.40% 8	8.00% 10	34.40% 43	48.00% 60	125	4.18



Q7 Charges and fines do not prevent drug use.

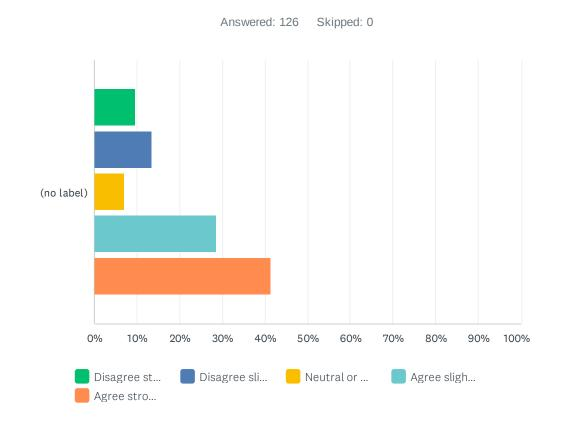
	DISAGREE STRONGLY	DISAGREE SLIGHTLY	NEUTRAL OR NO OPINION	AGREE SLIGHTLY	AGREE STRONGLY	TOTAL	WEIGHTED AVERAGE
(no label)	1.59% 2	11.11% 14	5.56% 7	21.43% 27	60.32% 76	126	4.28



Q8 Harm reduction strategies treat addicts with dignity.

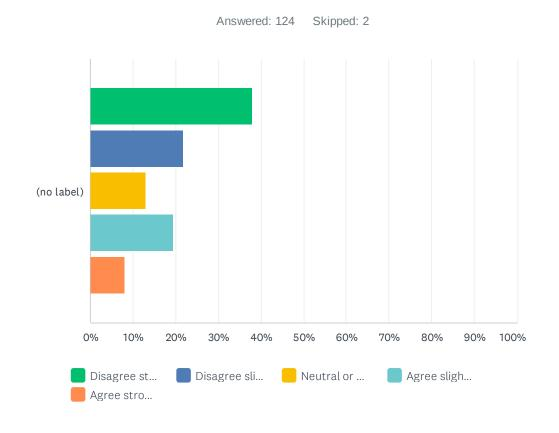
	DISAGREE STRONGLY	DISAGREE SLIGHTLY	NEUTRAL OR NO OPINION	AGREE SLIGHTLY	AGREE STRONGLY	TOTAL	WEIGHTED AVERAGE
(no Iabel)	1.59% 2	6.35% 8	26.98% 34	31.75% 40	33.33% 42	126	3.89

Q9 Decriminalizing substance use makes it easier for people with addictions to seek treatment.



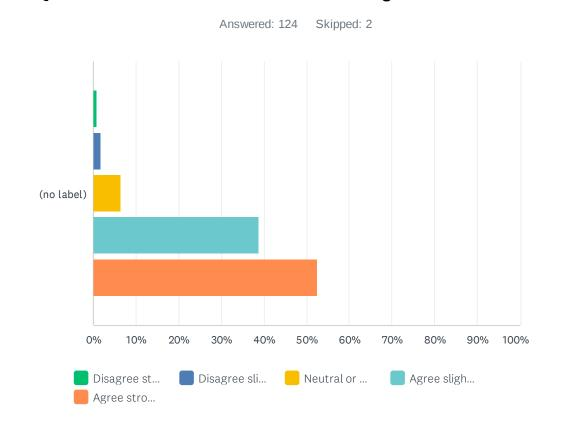
	DISAGREE STRONGLY	DISAGREE SLIGHTLY	NEUTRAL OR NO OPINION	AGREE SLIGHTLY	AGREE STRONGLY	TOTAL	WEIGHTED AVERAGE
(no label)	9.52% 12	13.49% 17	7.14% 9	28.57% 36	41.27% 52	126	3.79

Q10 Naloxone distribution programs encourage riskier drug use because users know they can be revived even if they overdose.



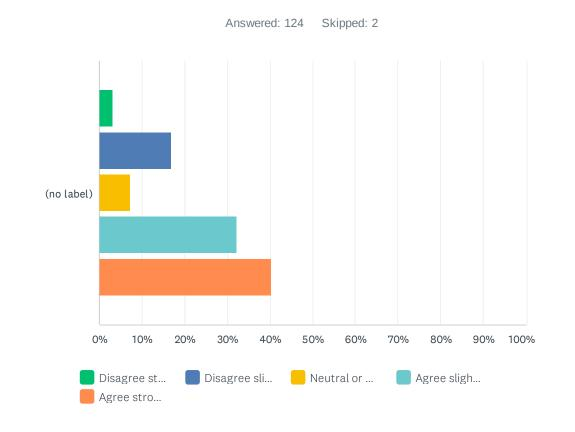
	DISAGREE STRONGLY	DISAGREE SLIGHTLY	NEUTRAL OR NO OPINION	AGREE SLIGHTLY	AGREE STRONGLY	TOTAL	WEIGHTED AVERAGE
(no label)	37.90% 47	21.77% 27	12.90% 16	19.35% 24	8.06% 10	124	2.38

Q11 Addiction is treatable with the right interventions.



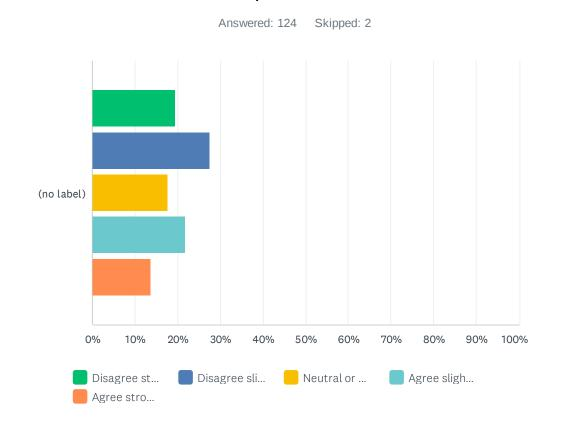
	DISAGREE STRONGLY	DISAGREE SLIGHTLY	NEUTRAL OR NO OPINION	AGREE SLIGHTLY	AGREE STRONGLY	TOTAL	WEIGHTED AVERAGE
(no Iabel)	0.81% 1	1.61% 2	6.45% 8	38.71% 48	52.42% 65	124	4.40

Q12 Punishing drug use makes people less likely to seek help for addiction.



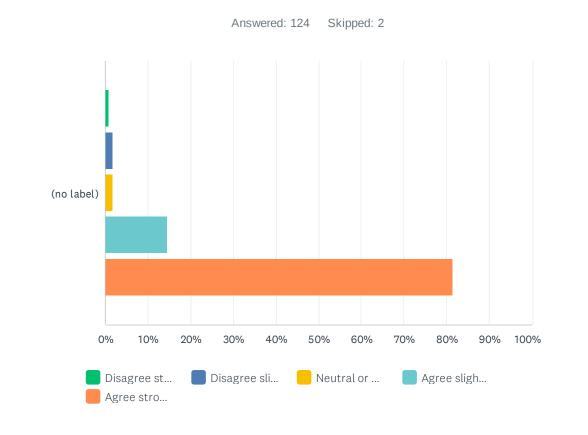
	DISAGREE STRONGLY	DISAGREE SLIGHTLY	NEUTRAL OR NO OPINION	AGREE SLIGHTLY	AGREE STRONGLY	TOTAL	WEIGHTED AVERAGE
(no label)	3.23% 4	16.94% 21	7.26% 9	32.26% 40	40.32% 50	124	3.90

Q13 Harm reduction strategies are allowing addicts to inject drugs in public places.

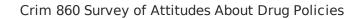


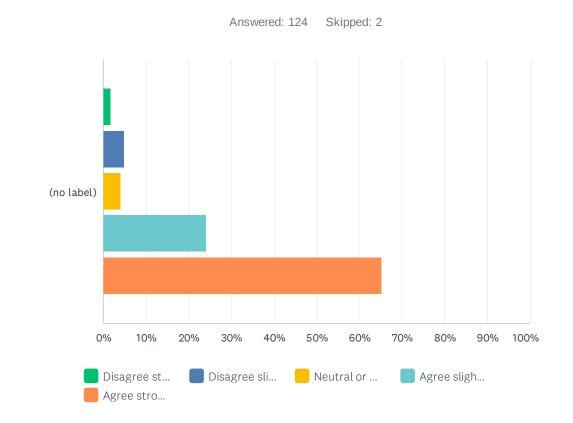
	DISAGREE STRONGLY	DISAGREE SLIGHTLY	NEUTRAL OR NO OPINION	AGREE SLIGHTLY	AGREE STRONGLY	TOTAL	WEIGHTED AVERAGE
(no Iabel)	19.35% 24	27.42% 34	17.74% 22	21.77% 27	13.71% 17	124	2.83

Q14 Individuals who use hard drugs should have access to treatment facilities.



	DISAGREE STRONGLY	DISAGREE SLIGHTLY	NEUTRAL OR NO OPINION	AGREE SLIGHTLY	AGREE STRONGLY	TOTAL	WEIGHTED AVERAGE
(no Iabel)	0.81% 1	1.61% 2	1.61% 2	14.52% 18	81.45% 101	124	4.74

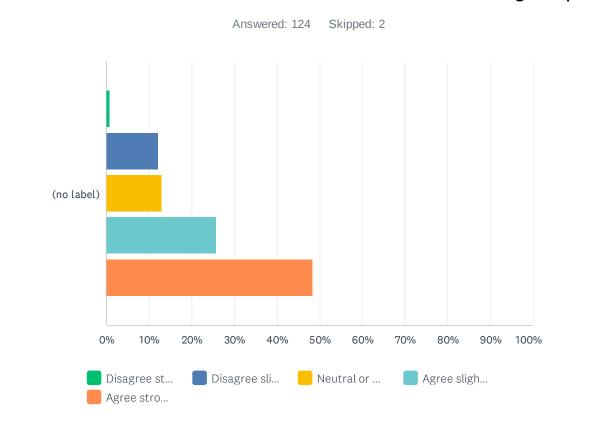




Q15 Drug addiction should be treated as an illness.

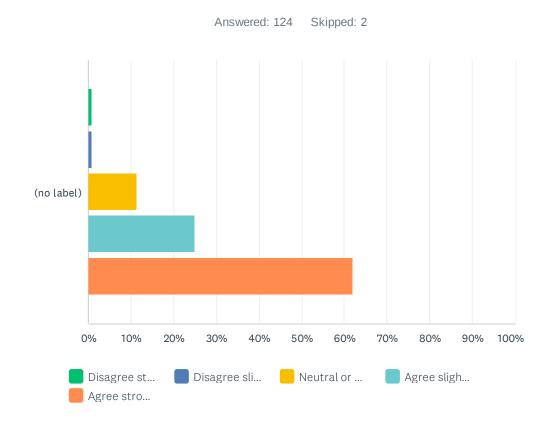
	DISAGREE STRONGLY	DISAGREE SLIGHTLY	NEUTRAL OR NO OPINION	AGREE SLIGHTLY	AGREE STRONGLY	TOTAL	WEIGHTED AVERAGE
(no label)	1.61% 2	4.84% 6	4.03% 5	24.19% 30	65.32% 81	124	4.47

Q16 Addicts should not be allowed to consume their drugs in public.



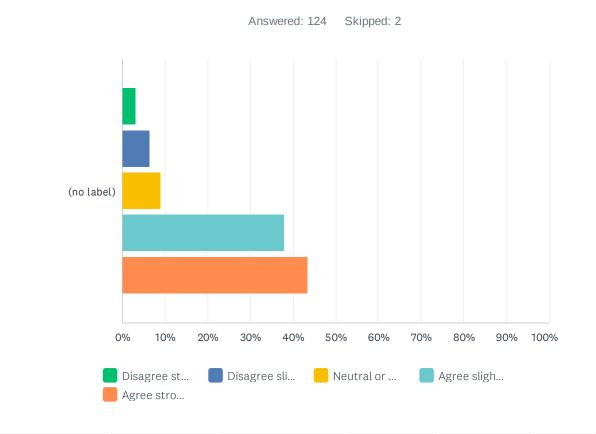
	DISAGREE STRONGLY	DISAGREE SLIGHTLY	NEUTRAL OR NO OPINION	AGREE SLIGHTLY	AGREE STRONGLY	TOTAL	WEIGHTED AVERAGE
(no label)	0.81% 1	12.10% 15	12.90% 16	25.81% 32	48.39% 60	124	4.09

Q17 Naloxone distribution programs are a critical part of preventing overdose deaths.



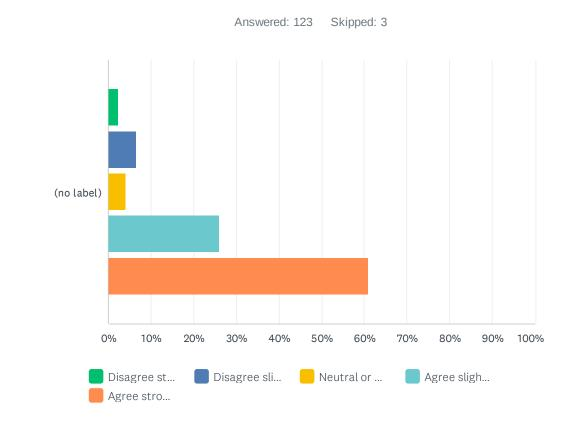
	DISAGREE STRONGLY	DISAGREE SLIGHTLY	NEUTRAL OR NO OPINION	AGREE SLIGHTLY	AGREE STRONGLY	TOTAL	WEIGHTED AVERAGE
(no label)	0.81% 1	0.81% 1	11.29% 14	25.00% 31	62.10% 77	124	4.47

Q18 Harm reduction strategies make communities safer by reducing the transmission of infectious diseases among drug users.

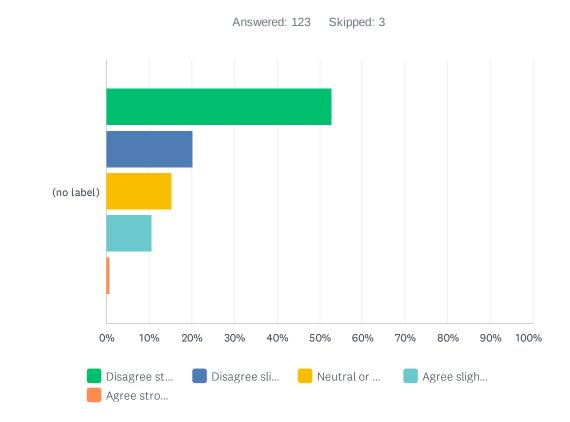


	DISAGREE STRONGLY	DISAGREE SLIGHTLY	NEUTRAL OR NO OPINION	AGREE SLIGHTLY	AGREE STRONGLY	TOTAL	WEIGHTED AVERAGE
(no label)	3.23% 4	6.45% 8	8.87% 11	37.90% 47	43.55% 54	124	4.12

Q19 I support providing clean needles and syringes to users to prevent the spread of infections.



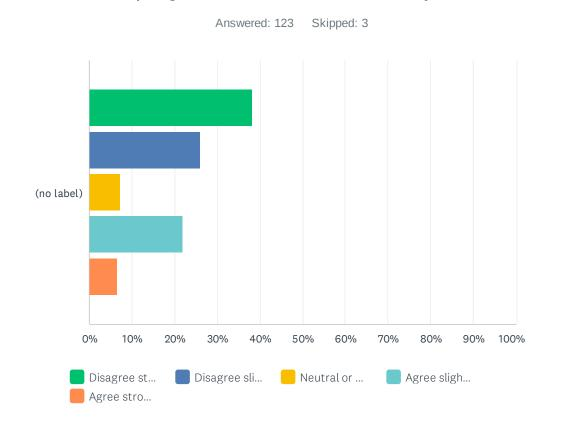
	DISAGREE STRONGLY	DISAGREE SLIGHTLY	NEUTRAL OR NO OPINION	AGREE SLIGHTLY	AGREE STRONGLY	TOTAL	WEIGHTED AVERAGE
(no label)	2.44% 3	6.50% 8	4.07% 5	26.02% 32	60.98% 75	123	4.37



Q20 Addiction is a result of personal weakness.

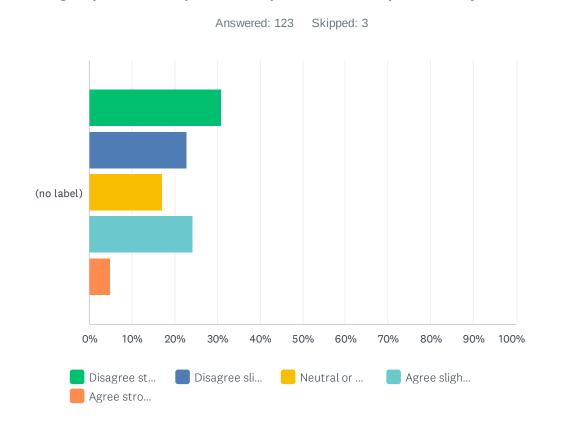
	DISAGREE STRONGLY	DISAGREE SLIGHTLY	NEUTRAL OR NO OPINION	AGREE SLIGHTLY	AGREE STRONGLY	TOTAL	WEIGHTED AVERAGE
(no Iabel)	52.85% 65	20.33% 25	15.45% 19	10.57% 13	0.81% 1	123	1.86

Q21 Harm reduction programs condone and thereby normalize drug use.



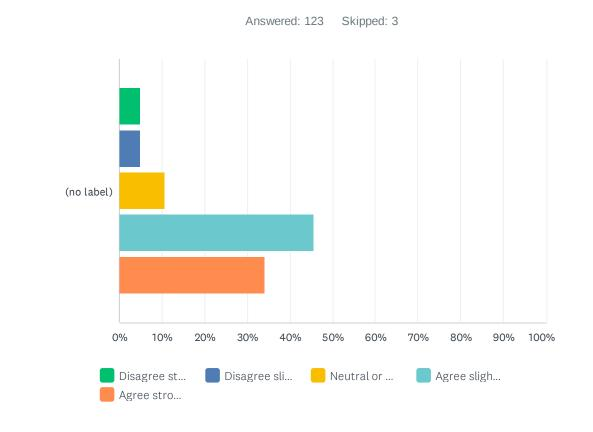
	DISAGREE STRONGLY	DISAGREE SLIGHTLY	NEUTRAL OR NO OPINION	AGREE SLIGHTLY	AGREE STRONGLY	TOTAL	WEIGHTED AVERAGE
(no label)	38.21% 47	26.02% 32	7.32% 9	21.95% 27	6.50% 8	123	2.33

Q22 Legal penalties promote personal responsibility in addicts.

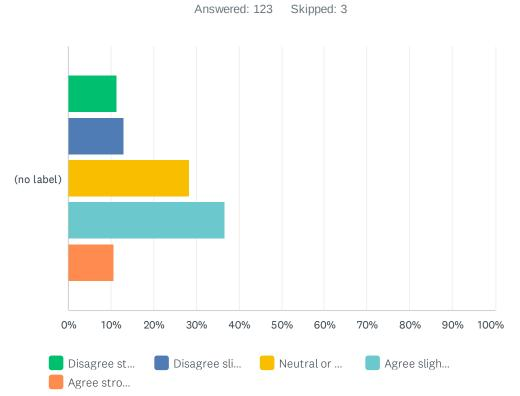


	DISAGREE STRONGLY	DISAGREE SLIGHTLY	NEUTRAL OR NO OPINION	AGREE SLIGHTLY	AGREE STRONGLY	TOTAL	WEIGHTED AVERAGE
(no label)	30.89% 38	22.76% 28	17.07% 21	24.39% 30	4.88% 6	123	2.50

Q23 Harm reduction services ensure that people who use drugs get connected to appropriate health and social services.



	DISAGREE STRONGLY	DISAGREE SLIGHTLY	NEUTRAL OR NO OPINION	AGREE SLIGHTLY	AGREE STRONGLY	TOTAL	WEIGHTED AVERAGE
(no label)	4.88% 6	4.88% 6	10.57% 13	45.53% 56	34.15% 42	123	3.99

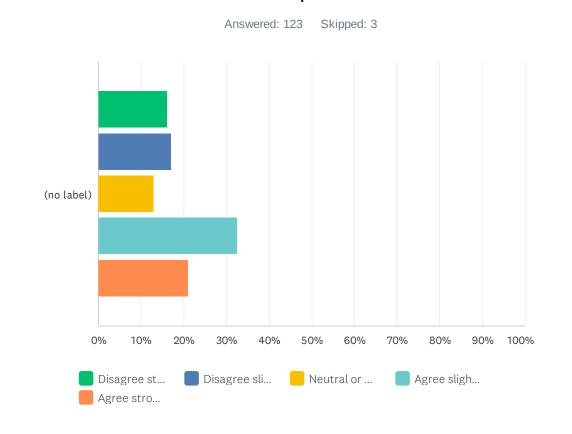


		Disagree st Agree stro	Disagree sli 🦰 Ne	eutral or 🧧	Agree sligh		
	DISAGREE STRONGLY	DISAGREE SLIGHTLY	NEUTRAL OR NO OPINION	AGREE SLIGHTLY	AGREE STRONGLY	TOTAL	WEIGHTED AVERAGE
(no label)	11.38% 14	13.01% 16	28.46% 35	36.59% 45	10.57% 13	123	3.2

3.22

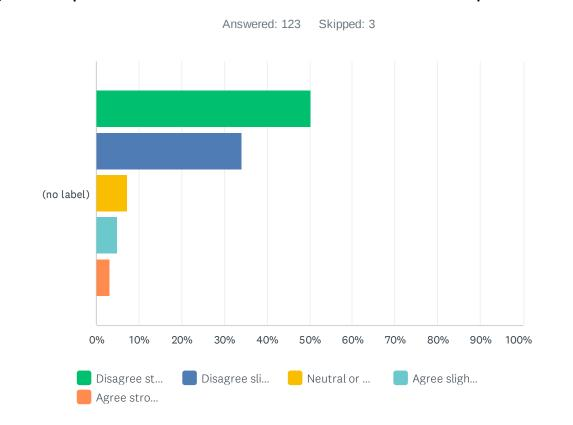
Q24 Addiction is a genetic condition.

Q25 Decriminalizing drugs will increase drug users willingness to seek help.



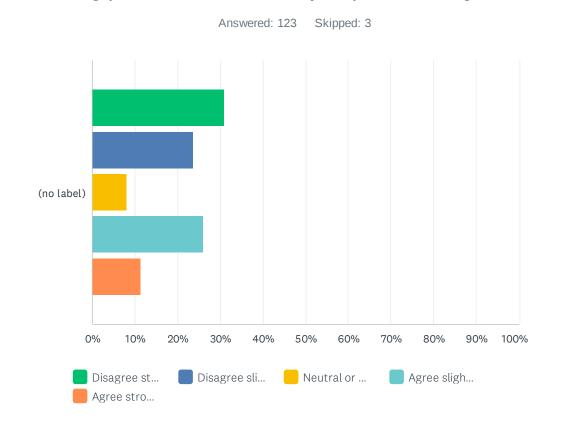
	DISAGREE STRONGLY	DISAGREE SLIGHTLY	NEUTRAL OR NO OPINION	AGREE SLIGHTLY	AGREE STRONGLY	TOTAL	WEIGHTED AVERAGE
(no Iabel)	16.26% 20	17.07% 21	13.01% 16	32.52% 40	21.14% 26	123	3.25

Q26 People with addiction can overcome it with willpower alone.



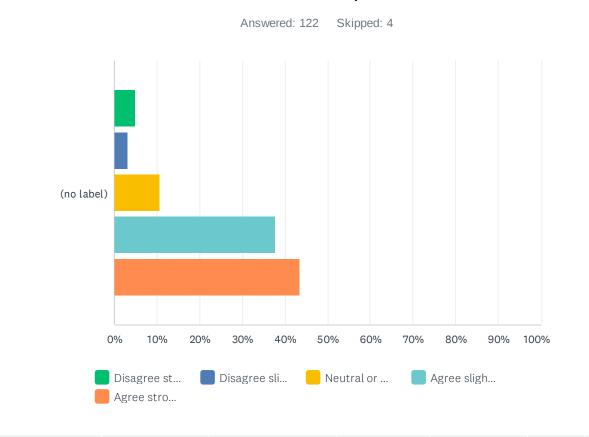
	DISAGREE STRONGLY	DISAGREE SLIGHTLY	NEUTRAL OR NO OPINION	AGREE SLIGHTLY	AGREE STRONGLY	TOTAL	WEIGHTED AVERAGE
(no label)	50.41% 62	34.15% 42	7.32% 9	4.88% 6	3.25% 4	123	1.76

Q27 Strict drug policies are necessary to prevent drug-related crimes.



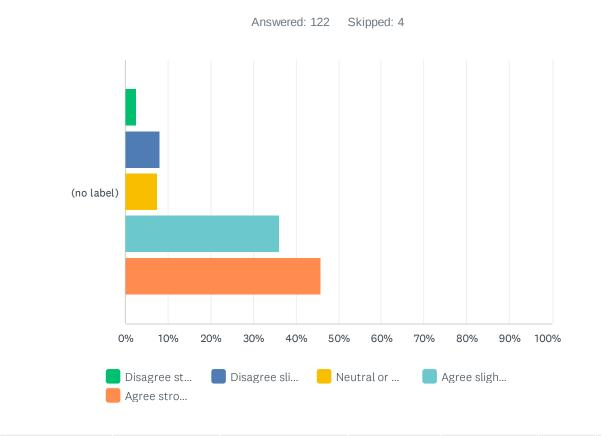
	DISAGREE STRONGLY	DISAGREE SLIGHTLY	NEUTRAL OR NO OPINION	AGREE SLIGHTLY	AGREE STRONGLY	TOTAL	WEIGHTED AVERAGE
(no label)	30.89% 38	23.58% 29	8.13% 10	26.02% 32	11.38% 14	123	2.63

Q28 Safe injection sites provide a space for individuals with addictions to receive help.



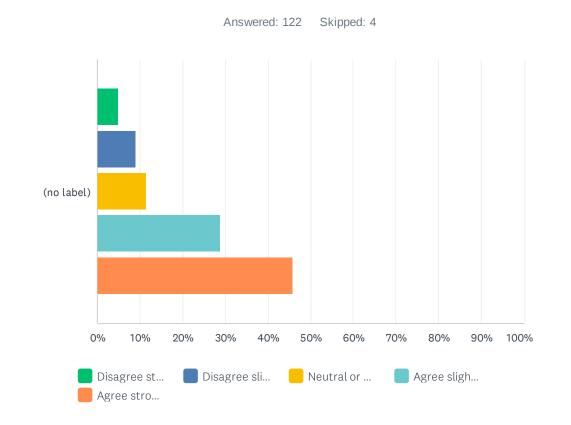
	DISAGREE STRONGLY	DISAGREE SLIGHTLY	NEUTRAL OR NO OPINION	AGREE SLIGHTLY	AGREE STRONGLY	TOTAL	WEIGHTED AVERAGE
(no label)	4.92% 6	3.28% 4	10.66% 13	37.70% 46	43.44% 53	122	4.11

Q29 Safe injection sites reduce overdose-related deaths associated with toxic drug supplies.



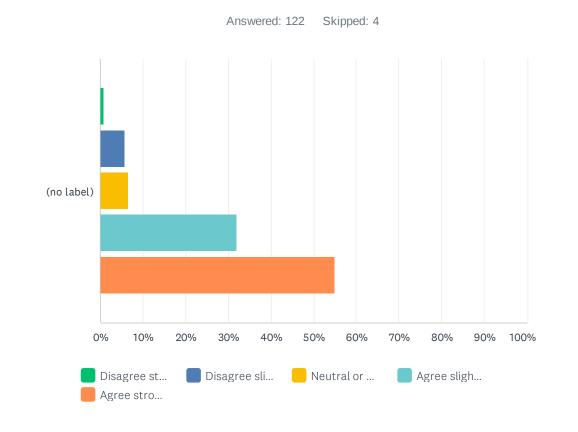
	DISAGREE STRONGLY	DISAGREE SLIGHTLY	NEUTRAL OR NO OPINION	AGREE SLIGHTLY	AGREE STRONGLY	TOTAL	WEIGHTED AVERAGE
(no label)	2.46% 3	8.20% 10	7.38% 9	36.07% 44	45.90% 56	122	4.15





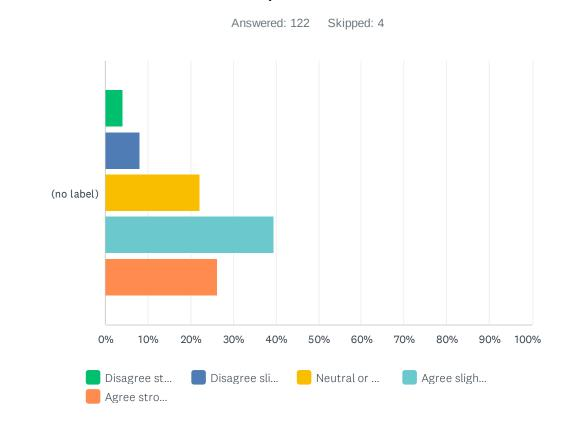
	DISAGREE STRONGLY	DISAGREE SLIGHTLY	NEUTRAL OR NO OPINION	AGREE SLIGHTLY	AGREE STRONGLY	TOTAL	WEIGHTED AVERAGE
(no label)	4.92% 6	9.02% 11	11.48% 14	28.69% 35	45.90% 56	122	4.02

Q31 Focusing on education and prevention is more productive than punitive measures in addressing drug addiction.



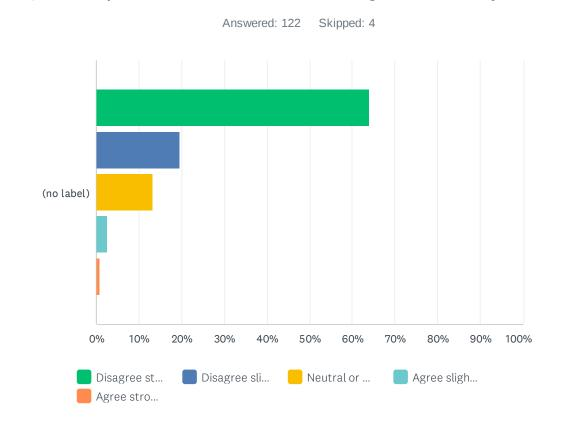
	DISAGREE STRONGLY	DISAGREE SLIGHTLY	NEUTRAL OR NO OPINION	AGREE SLIGHTLY	AGREE STRONGLY	TOTAL	WEIGHTED AVERAGE
(no label)	0.82% 1	5.74% 7	6.56% 8	31.97% 39	54.92% 67	122	4.34

Q32 Harm reduction strategies result in fewer 'used' needles in public places.



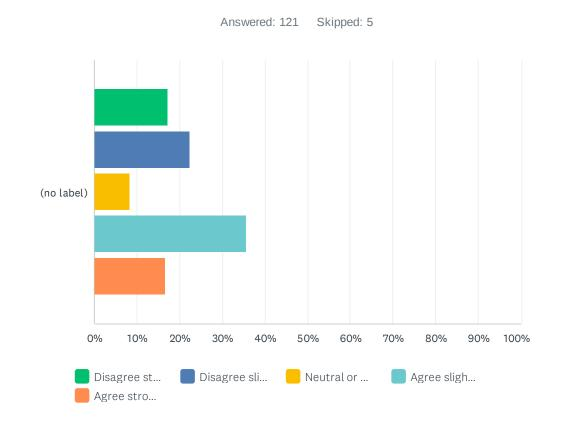
	DISAGREE STRONGLY	DISAGREE SLIGHTLY	NEUTRAL OR NO OPINION	AGREE SLIGHTLY	AGREE STRONGLY	TOTAL	WEIGHTED AVERAGE
(no label)	4.10% 5	8.20% 10	22.13% 27	39.34% 48	26.23% 32	122	3.75

Q33 People who are addicted to drugs are morally weak.



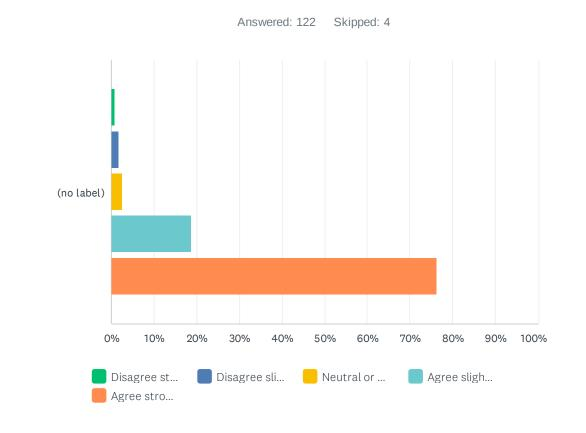
	DISAGREE STRONGLY	DISAGREE SLIGHTLY	NEUTRAL OR NO OPINION	AGREE SLIGHTLY	AGREE STRONGLY	TOTAL	WEIGHTED AVERAGE
(no Iabel)	63.93% 78	19.67% 24	13.11% 16	2.46% 3	0.82% 1	122	1.57

Q34 Decriminalization of hard drugs will decrease the stigma surrounding drug users.



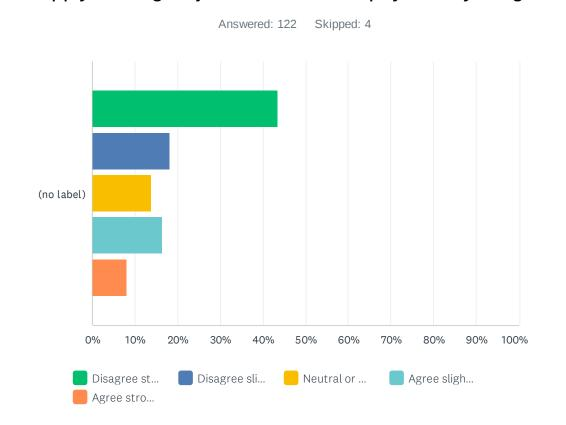
	DISAGREE STRONGLY	DISAGREE SLIGHTLY	NEUTRAL OR NO OPINION	AGREE SLIGHTLY	AGREE STRONGLY	TOTAL	WEIGHTED AVERAGE
(no label)	17.36% 21	22.31% 27	8.26% 10	35.54% 43	16.53% 20	121	3.12

Q35 People who use drugs should have access to services and resources without judgement.



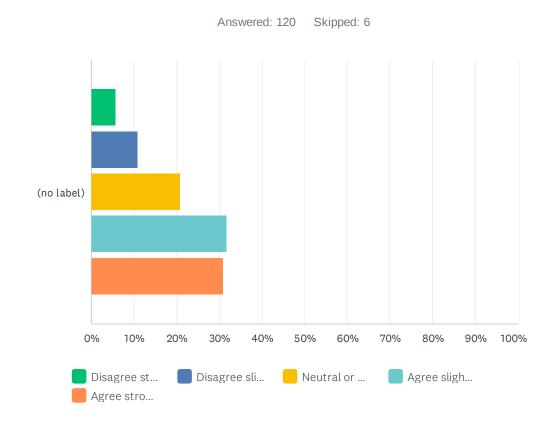
	DISAGREE STRONGLY	DISAGREE SLIGHTLY	NEUTRAL OR NO OPINION	AGREE SLIGHTLY	AGREE STRONGLY	TOTAL	WEIGHTED AVERAGE
(no label)	0.82% 1	1.64% 2	2.46% 3	18.85% 23	76.23% 93	122	4.68

Q36 Safe supply strategies just mean that taxpayers buy drugs for addicts.



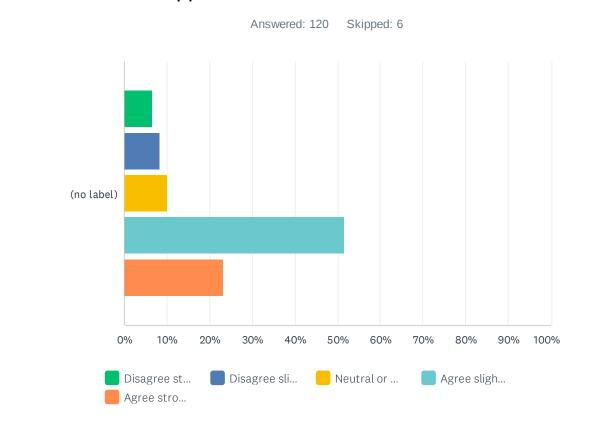
	DISAGREE STRONGLY	DISAGREE SLIGHTLY	NEUTRAL OR NO OPINION	AGREE SLIGHTLY	AGREE STRONGLY	TOTAL	WEIGHTED AVERAGE
(no Iabel)	43.44% 53	18.03% 22	13.93% 17	16.39% 20	8.20% 10	122	2.28

Q37 Harm reduction strategies are the most morally acceptable approach to treating addiction.



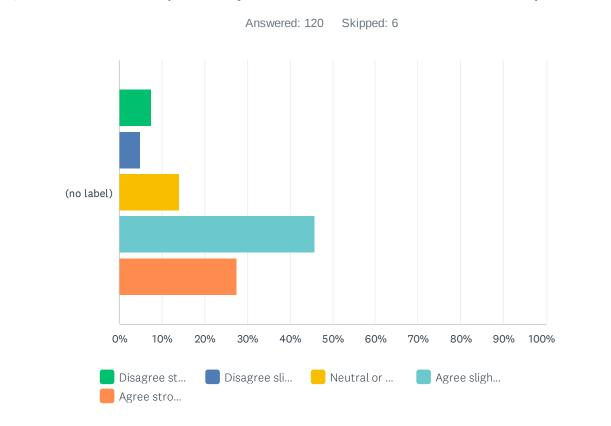
	DISAGREE STRONGLY	DISAGREE SLIGHTLY	NEUTRAL OR NO OPINION	AGREE SLIGHTLY	AGREE STRONGLY	TOTAL	WEIGHTED AVERAGE
(no label)	5.83% 7	10.83% 13	20.83% 25	31.67% 38	30.83% 37	120	3.71

Q38 Harm reduction approaches don't address the root cause of addiction.



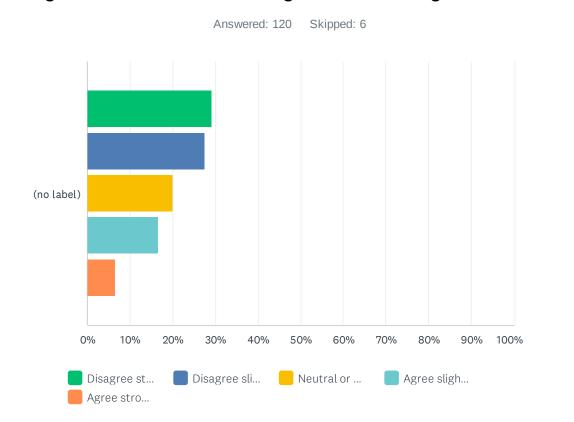
	DISAGREE STRONGLY	DISAGREE SLIGHTLY	NEUTRAL OR NO OPINION	AGREE SLIGHTLY	AGREE STRONGLY	TOTAL	WEIGHTED AVERAGE
(no label)	6.67% 8	8.33% 10	10.00% 12	51.67% 62	23.33% 28	120	3.77

Q39 Addiction is primarily the result of broader societal problems.



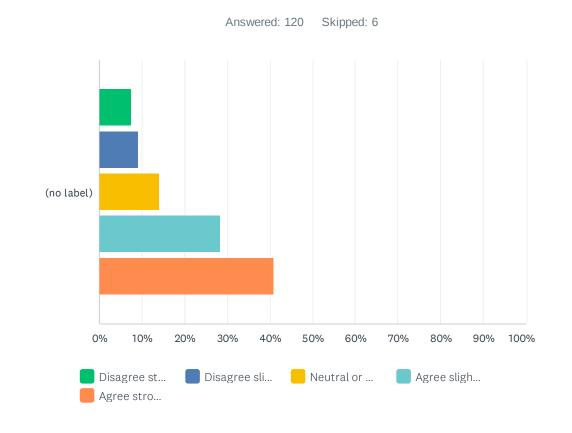
	DISAGREE STRONGLY	DISAGREE SLIGHTLY	NEUTRAL OR NO OPINION	AGREE SLIGHTLY	AGREE STRONGLY	TOTAL	WEIGHTED AVERAGE
(no label)	7.50% 9	5.00% 6	14.17% 17	45.83% 55	27.50% 33	120	3.81

Q40 Drug decriminalization strategies lead to drug-related violence.



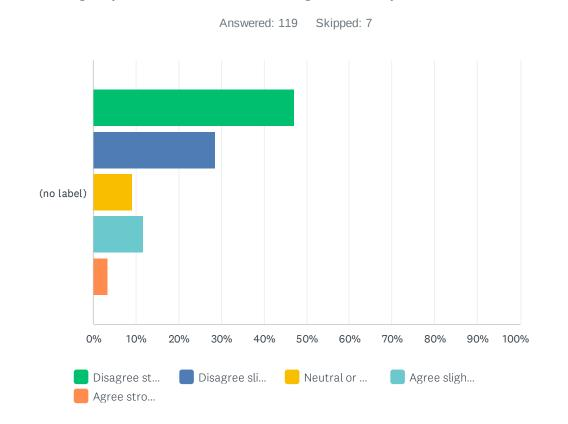
	DISAGREE STRONGLY	DISAGREE SLIGHTLY	NEUTRAL OR NO OPINION	AGREE SLIGHTLY	AGREE STRONGLY	TOTAL	WEIGHTED AVERAGE
(no Iabel)	29.17% 35	27.50% 33	20.00% 24	16.67% 20	6.67% 8	120	2.44

Q41 Supervised injection sites for drug use should be a part of our community's health services.



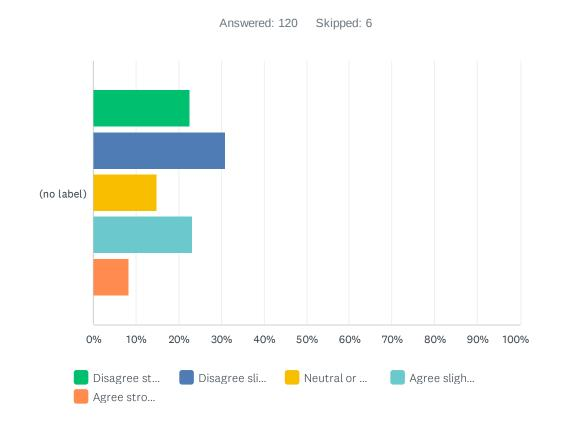
	DISAGREE STRONGLY	DISAGREE SLIGHTLY	NEUTRAL OR NO OPINION	AGREE SLIGHTLY	AGREE STRONGLY	TOTAL	WEIGHTED AVERAGE
(no label)	7.50% 9	9.17% 11	14.17% 17	28.33% 34	40.83% 49	120	3.86

Q42 Harsh legal punishments for drug use help maintain law and order.



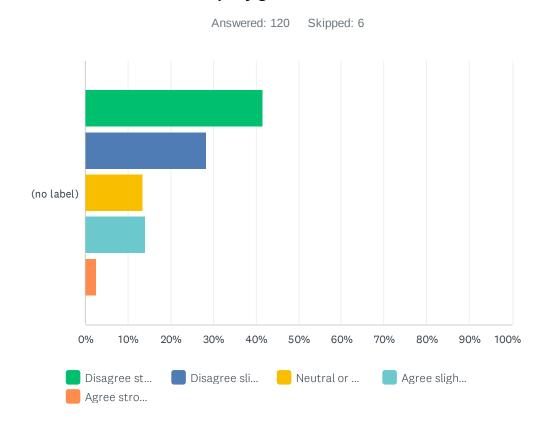
	DISAGREE STRONGLY	DISAGREE SLIGHTLY	NEUTRAL OR NO OPINION	AGREE SLIGHTLY	AGREE STRONGLY	TOTAL	WEIGHTED AVERAGE
(no label)	47.06% 56	28.57% 34	9.24% 11	11.76% 14	3.36% 4	119	1.96

Q43 Harm reduction strategies will only make these substances more accessible.

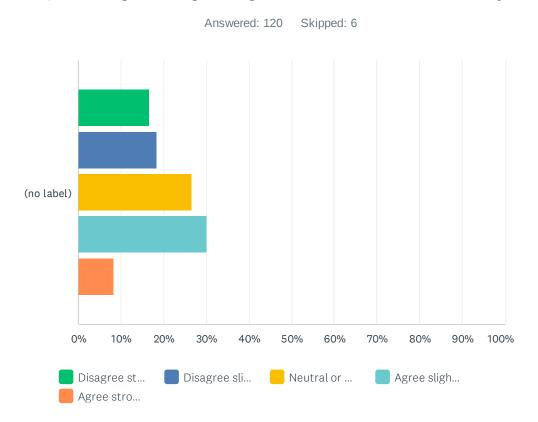


	DISAGREE STRONGLY	DISAGREE SLIGHTLY	NEUTRAL OR NO OPINION	AGREE SLIGHTLY	AGREE STRONGLY	TOTAL	WEIGHTED AVERAGE
(no label)	22.50% 27	30.83% 37	15.00% 18	23.33% 28	8.33% 10	120	2.64

Q44 Punitive strategies will keep 'used' needles out of parks and playgrounds.

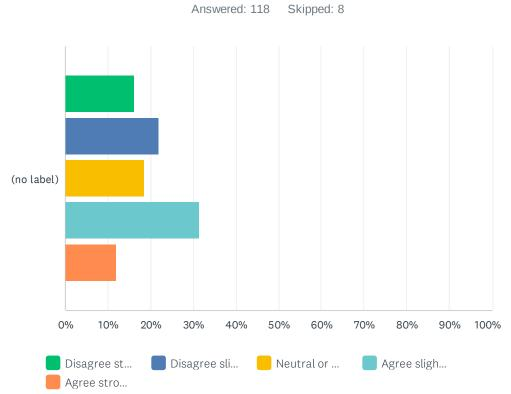


	DISAGREE STRONGLY	DISAGREE SLIGHTLY	NEUTRAL OR NO OPINION	AGREE SLIGHTLY	AGREE STRONGLY	TOTAL	WEIGHTED AVERAGE
(no label)	41.67% 50	28.33% 34	13.33% 16	14.17% 17	2.50% 3	120	2.08



	DISAGREE STRONGLY	DISAGREE SLIGHTLY	NEUTRAL OR NO OPINION	AGREE SLIGHTLY	AGREE STRONGLY	TOTAL	WEIGHTED AVERAGE
(no label)	16.67% 20	18.33% 22	26.67% 32	30.00% 36	8.33% 10	120	2.95

Q45 Drug testing kits give a false sense of safety.



	0% 10% 20% Disagree st Agree stro			80% 90% ·	100%	
DISAGREE STRONGLY	DISAGREE SLIGHTLY	NEUTRAL OR NO OPINION	AGREE SLIGHTLY	AGREE STRONGLY	TOTAL	WEIGHTED AVERAGE
16.10%	22.03%	18.64%	31.36%	11.86%		

22

37

14

118

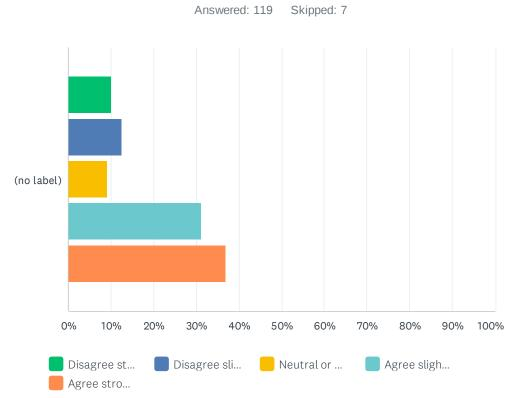
3.01

26

19

(no label)

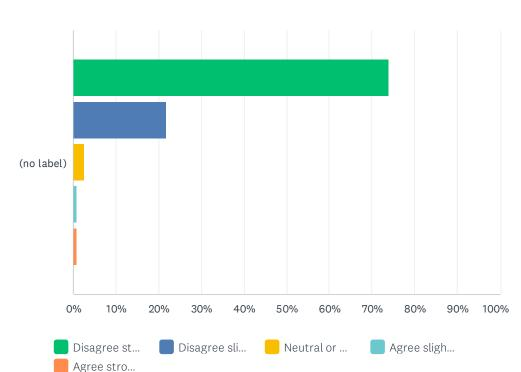
Q46 Society must not coddle drug users.



		0% 10% 20% Disagree st Agree stro	_		80% 90% -	100%	
	DISAGREE STRONGLY	DISAGREE SLIGHTLY	NEUTRAL OR NO OPINION	AGREE SLIGHTLY	AGREE STRONGLY	TOTAL	WEIGHTED AVERAGE
(no label)	10.08% 12	12.61% 15	9.24% 11	31.09% 37	36.97% 44	119	3.7

3.72

Q47 Drugs are inherently harmful.



Crim 860 Survey of Attitudes About Drug Policies

	0% 10% 20%	6 30% 40% 50%	5 60% 70%	80% 90%	100%
	Disagree st Agree stro	Disagree sli 🦰 Ne	eutral or	Agree sligh	
DISAGREE STRONGLY	DISAGREE SLIGHTLY	NEUTRAL OR NO OPINION	AGREE SLIGHTLY	AGREE STRONGLY	TOTAL
73.95%	21.85%	2.52%	0.84%	0.84%	

3

1

1

119

(no label)

88

26

WEIGHTED AVERAGE

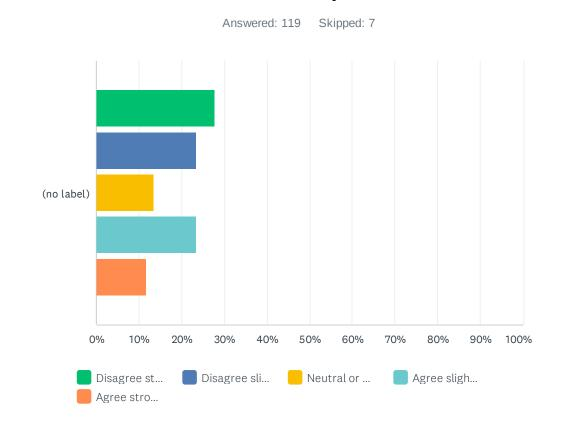
1.33

Q48 Addiction cannot be treated.

Skipped: 7

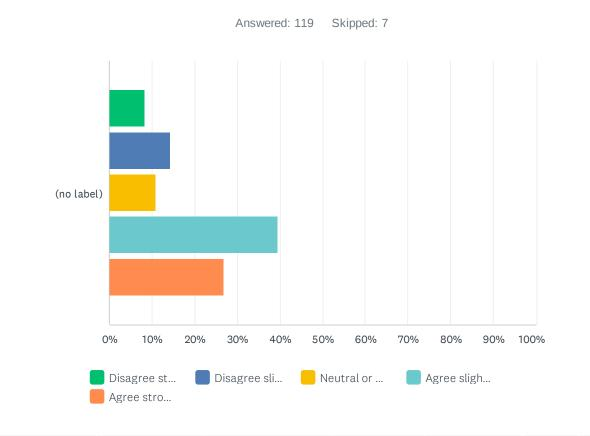
Answered: 119

Q49 Supervised drug injection sites will just bring more drug addicts to our community.



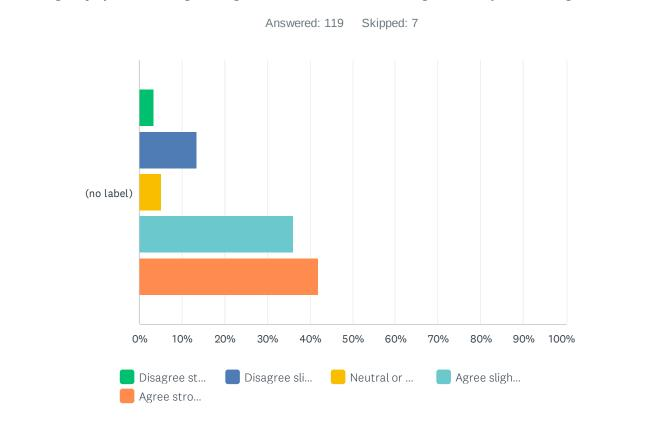
	DISAGREE STRONGLY	DISAGREE SLIGHTLY	NEUTRAL OR NO OPINION	AGREE SLIGHTLY	AGREE STRONGLY	TOTAL	WEIGHTED AVERAGE
(no label)	27.73% 33	23.53% 28	13.45% 16	23.53% 28	11.76% 14	119	2.68

Q50 People who use drugs have to deal with the consequences of their actions.



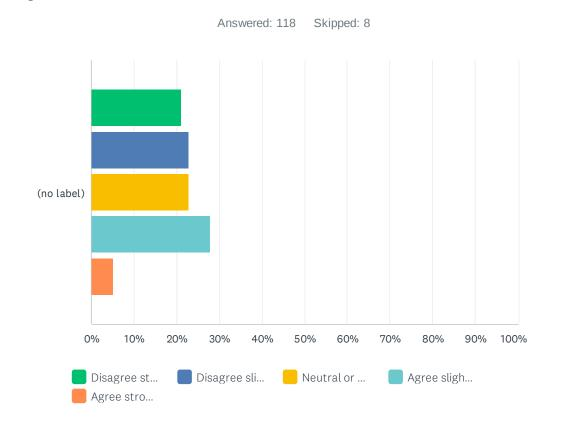
	DISAGREE STRONGLY	DISAGREE SLIGHTLY	NEUTRAL OR NO OPINION	AGREE SLIGHTLY	AGREE STRONGLY	TOTAL	WEIGHTED AVERAGE
(no label)	8.40% 10	14.29% 17	10.92% 13	39.50% 47	26.89% 32	119	3.62

Q51 Legally punishing drug users does nothing to help them get off drugs.



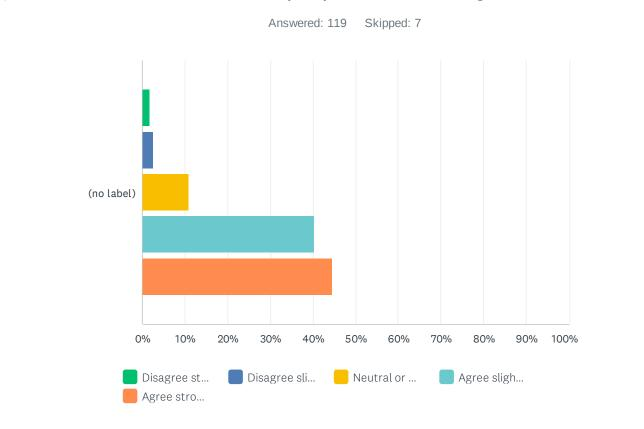
	DISAGREE STRONGLY	DISAGREE SLIGHTLY	NEUTRAL OR NO OPINION	AGREE SLIGHTLY	AGREE STRONGLY	TOTAL	WEIGHTED AVERAGE
(no label)	3.36% 4	13.45% 16	5.04% 6	36.13% 43	42.02% 50	119	4.00

Q52 Drug decriminalization will restore trust between addicts and police.

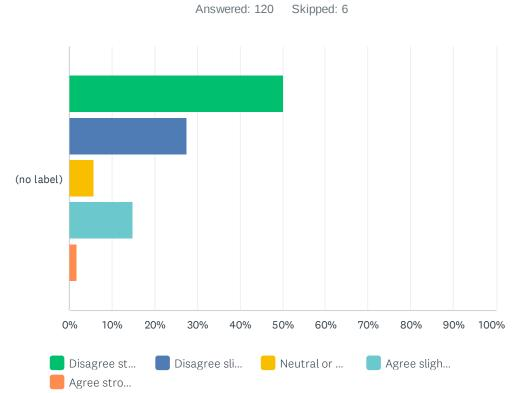


	DISAGREE STRONGLY	DISAGREE SLIGHTLY	NEUTRAL OR NO OPINION	AGREE SLIGHTLY	AGREE STRONGLY	TOTAL	WEIGHTED AVERAGE
(no label)	21.19% 25	22.88% 27	22.88% 27	27.97% 33	5.08% 6	118	2.73

Q53 Harm reduction connects people who use drugs to other resources.



	DISAGREE STRONGLY	DISAGREE SLIGHTLY	NEUTRAL OR NO OPINION	AGREE SLIGHTLY	AGREE STRONGLY	TOTAL	WEIGHTED AVERAGE
(no label)	1.68% 2	2.52% 3	10.92% 13	40.34% 48	44.54% 53	119	4.24



	0% 10% 20% Disagree st Agree stro	% 30% 40% 50%	_		100%	
DISAGREE STRONGLY	DISAGREE SLIGHTLY	NEUTRAL OR NO OPINION	AGREE SLIGHTLY	AGREE STRONGLY	TOTAL	WEIGHTED AVERAGE
50.00%	27.50%	5.83%	15.00%	1.67%		

7

18

2

120

1.91

(no

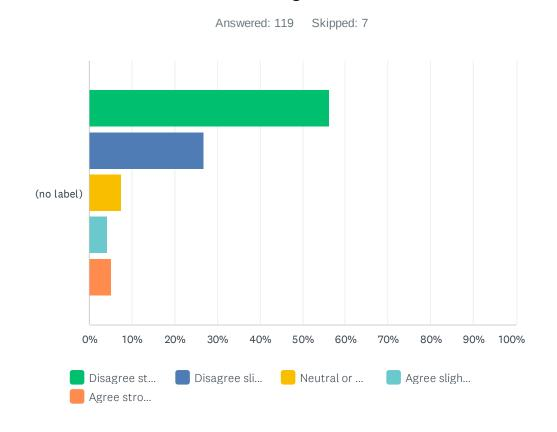
label)

60

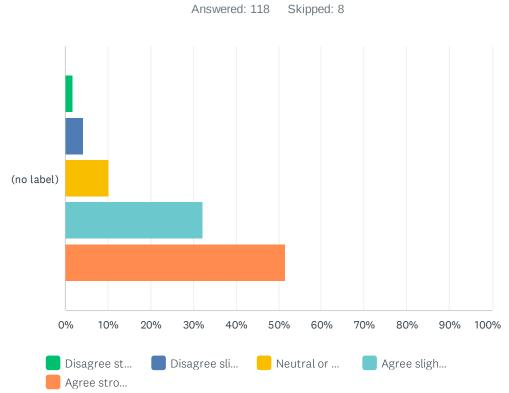
33

Q54 Addiction is a personal choice.

Q55 Governments should NOT financially support harm reduction strategies.



	DISAGREE STRONGLY	DISAGREE SLIGHTLY	NEUTRAL OR NO OPINION	AGREE SLIGHTLY	AGREE STRONGLY	TOTAL	WEIGHTED AVERAGE
(no label)	56.30% 67	26.89% 32	7.56% 9	4.20% 5	5.04% 6	119	1.75



	0% 10% 20% Disagree st Agree stro	30% 40% 50% Disagree sli Ne	_		00%	
DISAGREE STRONGLY	DISAGREE SLIGHTLY	NEUTRAL OR NO OPINION	AGREE SLIGHTLY	AGREE STRONGLY	TOTAL	WEIGHTED AVERAGE
1.69%	4.24%	10.17%	32.20%	51.69%		

12

38

61

118

4.28

(no

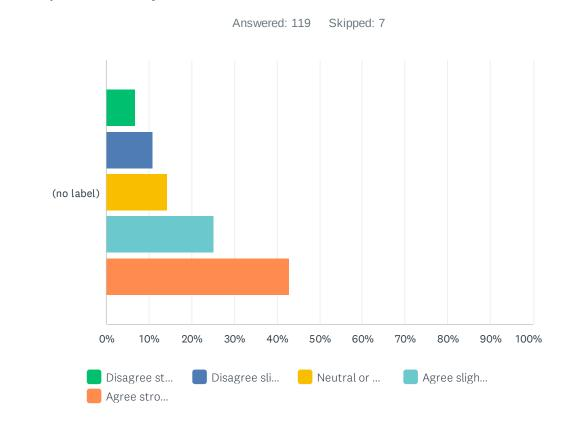
label)

2

5

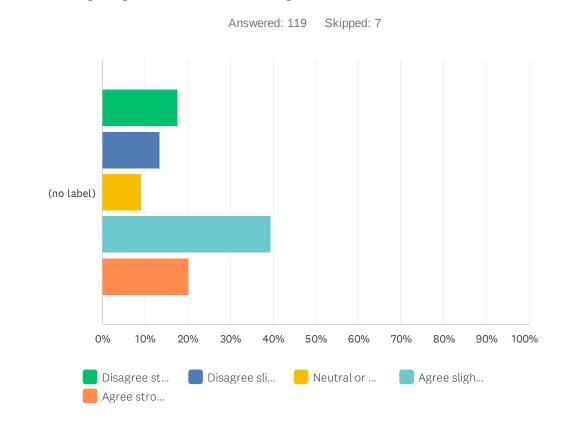
Q56 Harm reduction initiatives save lives.

Q57 Supervised injection sites should be available in our community.



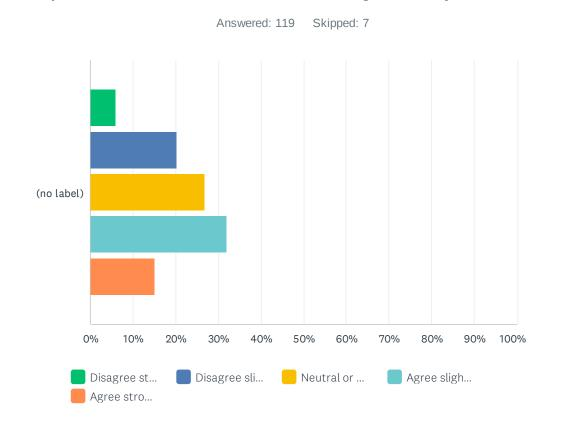
	DISAGREE STRONGLY	DISAGREE SLIGHTLY	NEUTRAL OR NO OPINION	AGREE SLIGHTLY	AGREE STRONGLY	TOTAL	WEIGHTED AVERAGE
(no label)	6.72% 8	10.92% 13	14.29% 17	25.21% 30	42.86% 51	119	3.87

Q58 Providing legal access to drugs will reduce violent crime and theft.



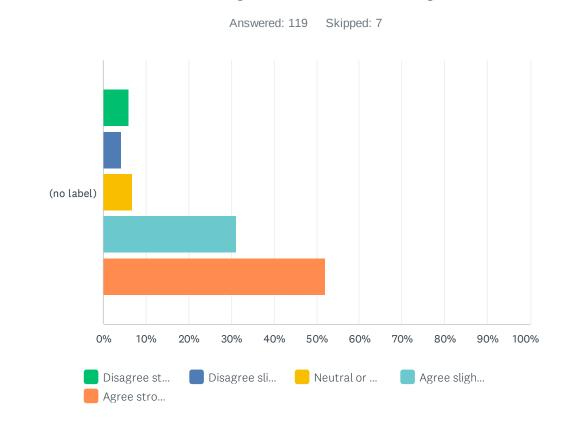
	DISAGREE STRONGLY	DISAGREE SLIGHTLY	NEUTRAL OR NO OPINION	AGREE SLIGHTLY	AGREE STRONGLY	TOTAL	WEIGHTED AVERAGE
(no label)	17.65% 21	13.45% 16	9.24% 11	39.50% 47	20.17% 24	119	3.31

Q59 People who are addicted to hard drugs usually commit crimes.



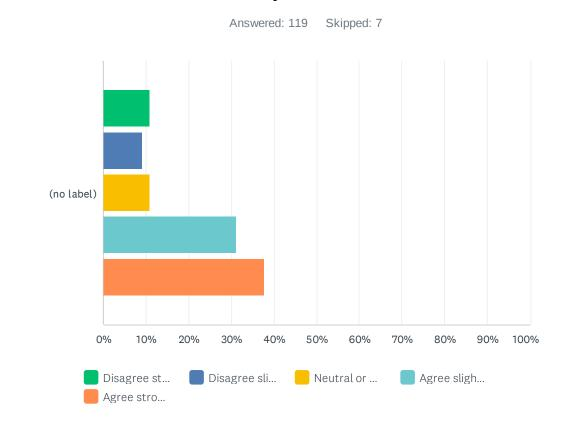
	DISAGREE STRONGLY	DISAGREE SLIGHTLY	NEUTRAL OR NO OPINION	AGREE SLIGHTLY	AGREE STRONGLY	TOTAL	WEIGHTED AVERAGE
(no label)	5.88% 7	20.17% 24	26.89% 32	31.93% 38	15.13% 18	119	3.30

Q60 Harm reduction strategies should receive government funding.



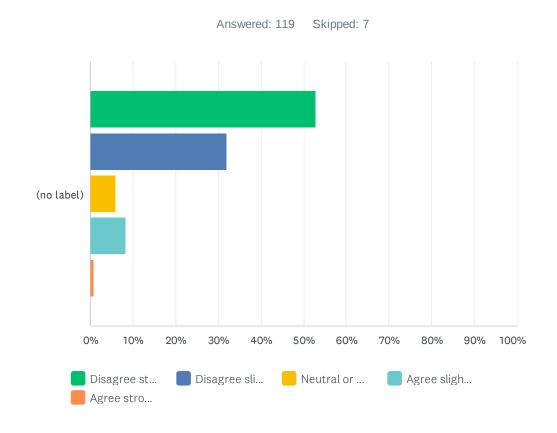
	DISAGREE STRONGLY	DISAGREE SLIGHTLY	NEUTRAL OR NO OPINION	AGREE SLIGHTLY	AGREE STRONGLY	TOTAL	WEIGHTED AVERAGE
(no Iabel)	5.88% 7	4.20% 5	6.72% 8	31.09% 37	52.10% 62	119	4.19

Q61 Drug decriminalization will reduce the burden on the criminal justice system.



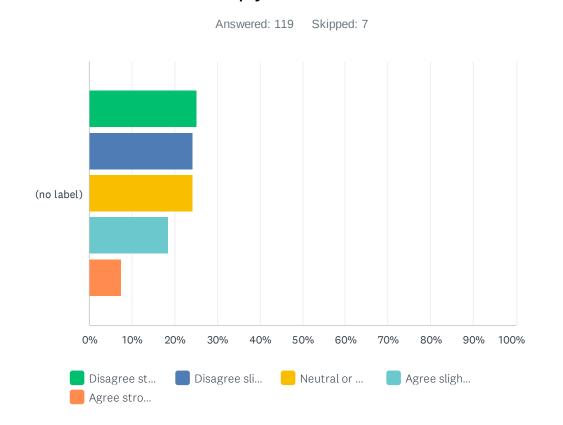
	DISAGREE STRONGLY	DISAGREE SLIGHTLY	NEUTRAL OR NO OPINION	AGREE SLIGHTLY	AGREE STRONGLY	TOTAL	WEIGHTED AVERAGE
(no label)	10.92% 13	9.24% 11	10.92% 13	31.09% 37	37.82% 45	119	3.76

Q62 Sending addicts to prison is the best way to keep them off our streets.



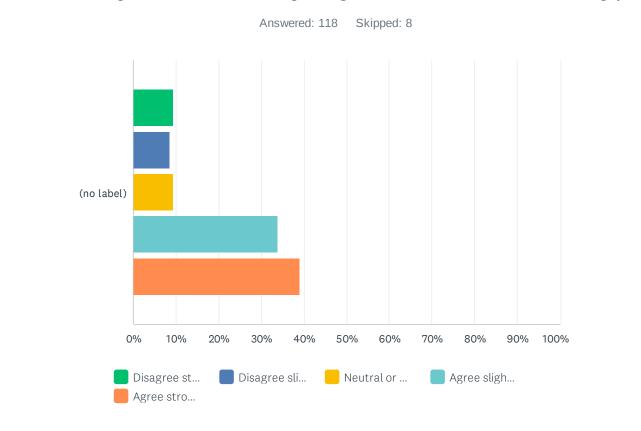
	DISAGREE STRONGLY	DISAGREE SLIGHTLY	NEUTRAL OR NO OPINION	AGREE SLIGHTLY	AGREE STRONGLY	TOTAL	WEIGHTED AVERAGE
(no label)	52.94% 63	31.93% 38	5.88% 7	8.40% 10	0.84% 1	119	1.72

Q63 Methadone treatment simply substitutes one addiction for another.



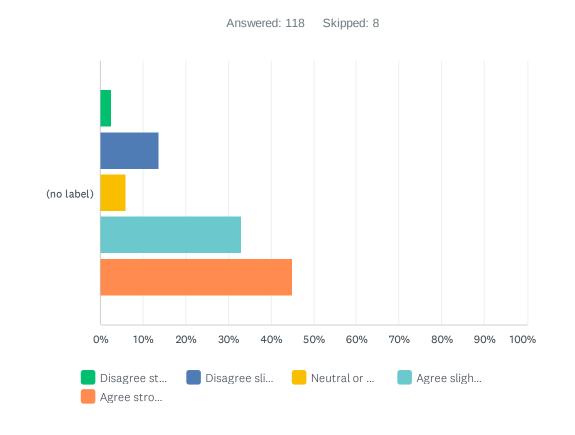
	DISAGREE STRONGLY	DISAGREE SLIGHTLY	NEUTRAL OR NO OPINION	AGREE SLIGHTLY	AGREE STRONGLY	TOTAL	WEIGHTED AVERAGE
(no label)	25.21% 30	24.37% 29	24.37% 29	18.49% 22	7.56% 9	119	2.59

Q64 Minimizing the harm of using drugs should be a focus of drug policy.

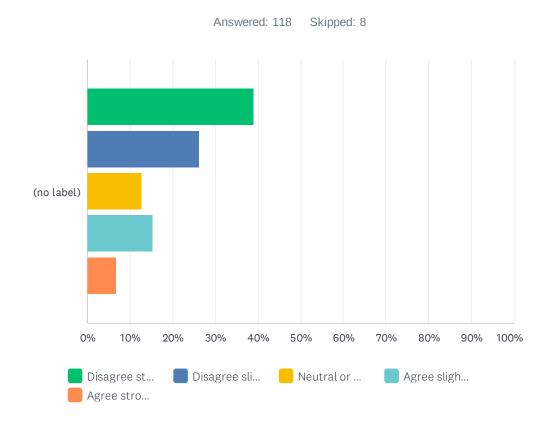


	DISAGREE STRONGLY	DISAGREE SLIGHTLY	NEUTRAL OR NO OPINION	AGREE SLIGHTLY	AGREE STRONGLY	TOTAL	WEIGHTED AVERAGE
(no label)	9.32% 11	8.47% 10	9.32% 11	33.90% 40	38.98% 46	118	3.85

Q65 Incarcerating drug users only perpetuates a cycle of criminality and addiction.



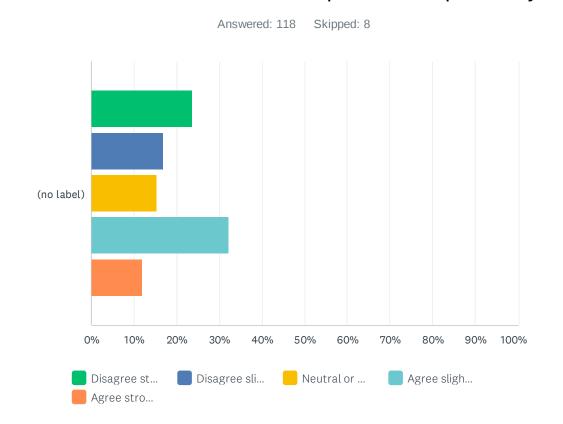
	DISAGREE STRONGLY	DISAGREE SLIGHTLY	NEUTRAL OR NO OPINION	AGREE SLIGHTLY	AGREE STRONGLY	TOTAL	WEIGHTED AVERAGE
(no label)	2.54% 3	13.56% 16	5.93% 7	33.05% 39	44.92% 53	118	4.04



Q66 Drug decriminalization will lead to rampant drug use.

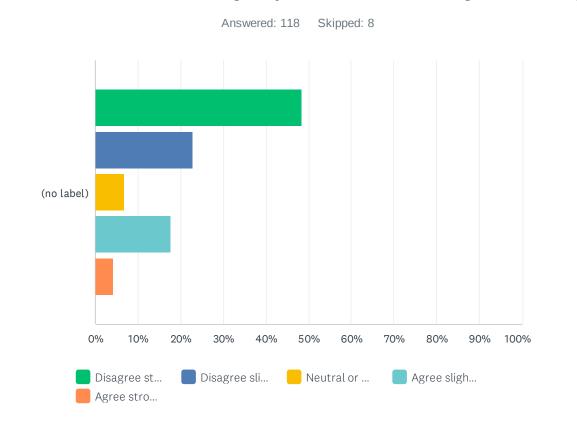
	DISAGREE STRONGLY	DISAGREE SLIGHTLY	NEUTRAL OR NO OPINION	AGREE SLIGHTLY	AGREE STRONGLY	TOTAL	WEIGHTED AVERAGE
(no Iabel)	38.98% 46	26.27% 31	12.71% 15	15.25% 18	6.78% 8	118	2.25

Q67 Harm reduction doesn't address the personal responsibility of addicts.



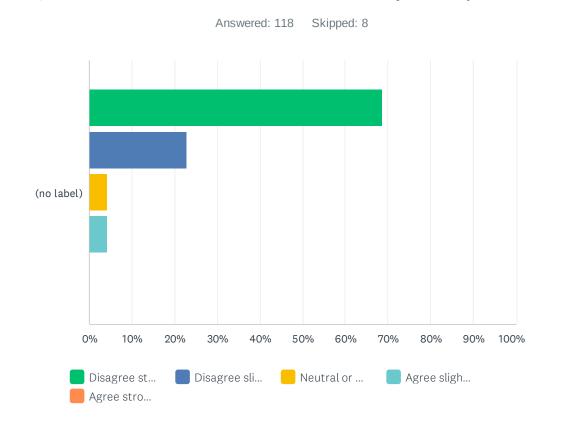
	DISAGREE STRONGLY	DISAGREE SLIGHTLY	NEUTRAL OR NO OPINION	AGREE SLIGHTLY	AGREE STRONGLY	TOTAL	WEIGHTED AVERAGE
(no label)	23.73% 28	16.95% 20	15.25% 18	32.20% 38	11.86% 14	118	2.92

Q68 Harm reduction strategies just means addicts get free drugs.

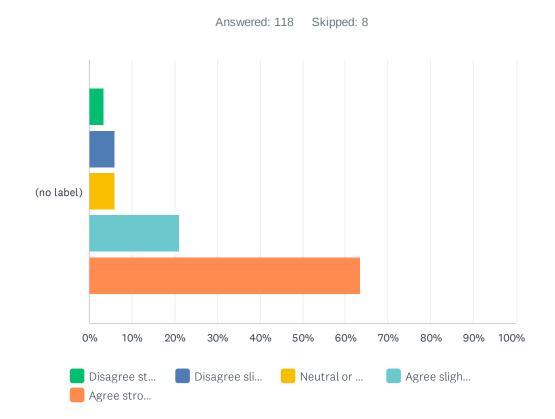


	DISAGREE STRONGLY	DISAGREE SLIGHTLY	NEUTRAL OR NO OPINION	AGREE SLIGHTLY	AGREE STRONGLY	TOTAL	WEIGHTED AVERAGE
(no label)	48.31% 57	22.88% 27	6.78% 8	17.80% 21	4.24% 5	118	2.07

Q69 Prison sentences are the best way to help users.



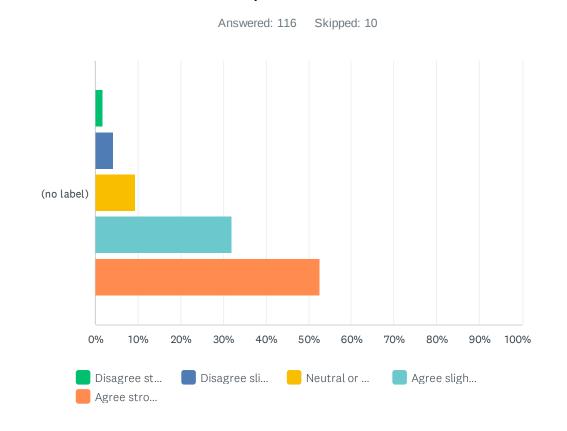
	DISAGREE STRONGLY	DISAGREE SLIGHTLY	NEUTRAL OR NO OPINION	AGREE SLIGHTLY	AGREE STRONGLY	TOTAL	WEIGHTED AVERAGE
(no Iabel)	68.64% 81	22.88% 27	4.24% 5	4.24% 5	0.00% 0	118	1.44



Q70 Addiction should be treated as a disease.

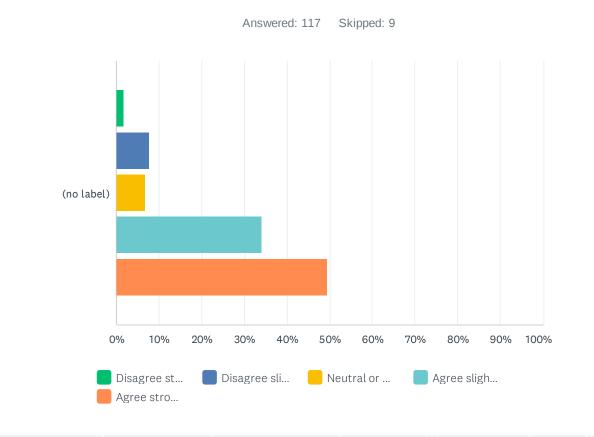
	DISAGREE STRONGLY	DISAGREE SLIGHTLY	NEUTRAL OR NO OPINION	AGREE SLIGHTLY	AGREE STRONGLY	TOTAL	WEIGHTED AVERAGE
(no label)	3.39% 4	5.93% 7	5.93% 7	21.19% 25	63.56% 75	118	4.36

Q71 Harm reduction should be an essential component of public health policies.

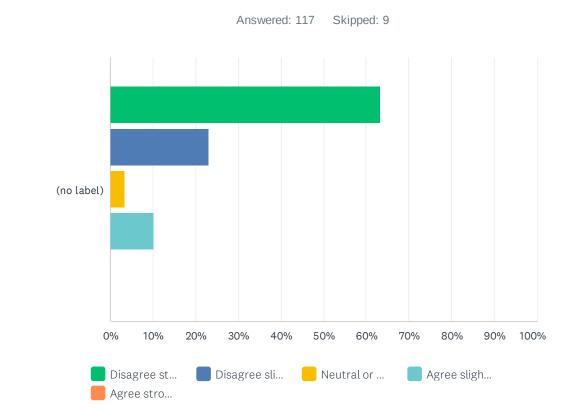


	DISAGREE STRONGLY	DISAGREE SLIGHTLY	NEUTRAL OR NO OPINION	AGREE SLIGHTLY	AGREE STRONGLY	TOTAL	WEIGHTED AVERAGE
(no Iabel)	1.72% 2	4.31% 5	9.48% 11	31.90% 37	52.59% 61	116	4.29

Q72 Education on harm reduction strategies should be included in school curricula.



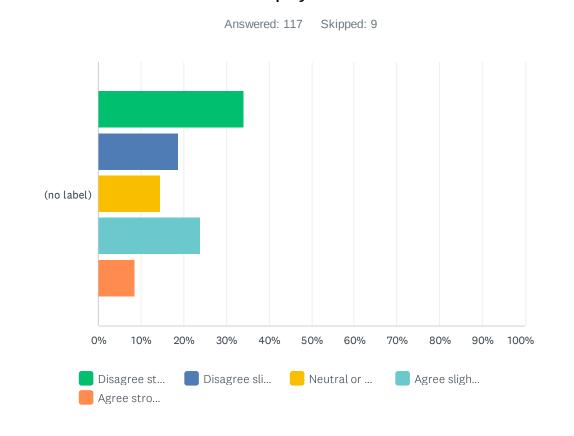
	DISAGREE STRONGLY	DISAGREE SLIGHTLY	NEUTRAL OR NO OPINION	AGREE SLIGHTLY	AGREE STRONGLY	TOTAL	WEIGHTED AVERAGE
(no label)	1.71% 2	7.69% 9	6.84% 8	34.19% 40	49.57% 58	117	4.22



Q73 Long jail sentences will deter drug use.

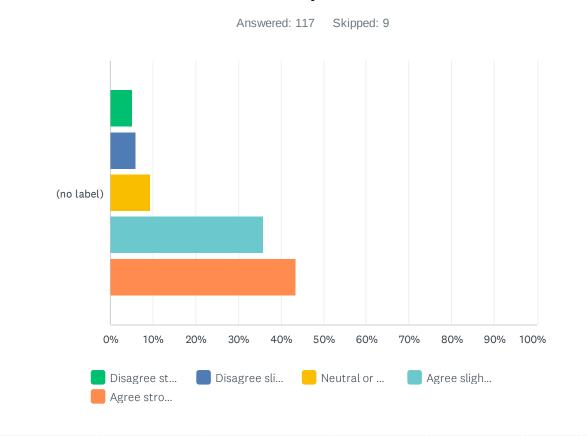
	DISAGREE STRONGLY	DISAGREE SLIGHTLY	NEUTRAL OR NO OPINION	AGREE SLIGHTLY	AGREE STRONGLY	TOTAL	WEIGHTED AVERAGE
(no Iabel)	63.25% 74	23.08% 27	3.42% 4	10.26% 12	0.00% 0	117	1.61

Q74 Recognizing the rights of addicts comes at a social cost the rest of us pay.



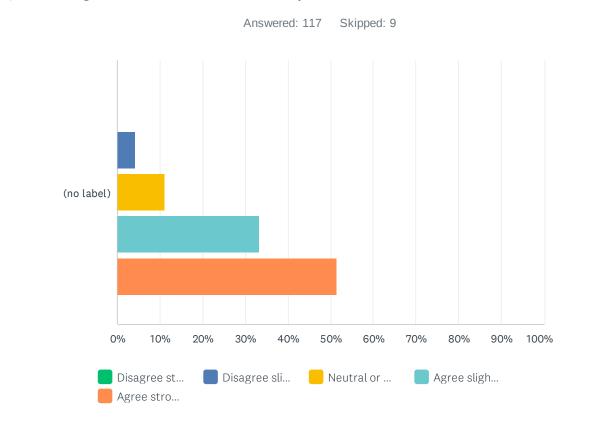
	DISAGREE STRONGLY	DISAGREE SLIGHTLY	NEUTRAL OR NO OPINION	AGREE SLIGHTLY	AGREE STRONGLY	TOTAL	WEIGHTED AVERAGE
(no label)	34.19% 40	18.80% 22	14.53% 17	23.93% 28	8.55% 10	117	2.54

Q75 Individuals who use hard drugs should have access to free needles for safe injections.



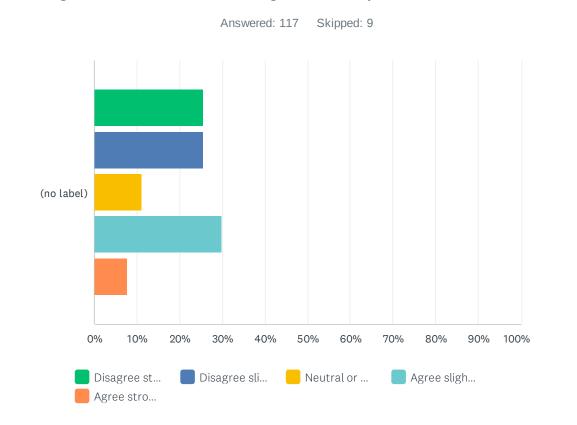
	DISAGREE STRONGLY	DISAGREE SLIGHTLY	NEUTRAL OR NO OPINION	AGREE SLIGHTLY	AGREE STRONGLY	TOTAL	WEIGHTED AVERAGE
(no label)	5.13% 6	5.98% 7	9.40% 11	35.90% 42	43.59% 51	117	4.07

Q76 Drug addicts deserve compassion rather than condemnation.

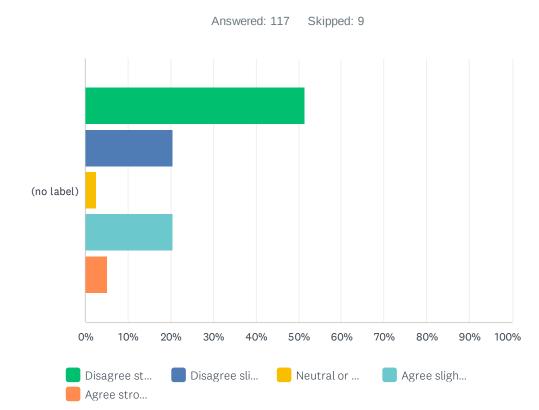


	DISAGREE STRONGLY	DISAGREE SLIGHTLY	NEUTRAL OR NO OPINION	AGREE SLIGHTLY	AGREE STRONGLY	TOTAL	WEIGHTED AVERAGE
(no Iabel)	0.00% 0	4.27% 5	11.11% 13	33.33% 39	51.28% 60	117	4.32

Q77 Drug users should face legal consequences for their choices.

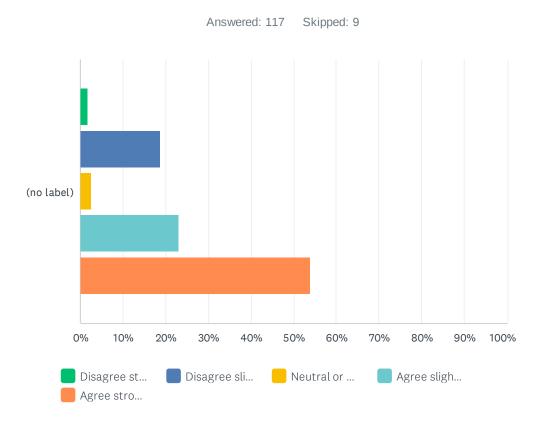


	DISAGREE STRONGLY	DISAGREE SLIGHTLY	NEUTRAL OR NO OPINION	AGREE SLIGHTLY	AGREE STRONGLY	TOTAL	WEIGHTED AVERAGE
(no label)	25.64% 30	25.64% 30	11.11% 13	29.91% 35	7.69% 9	117	2.68



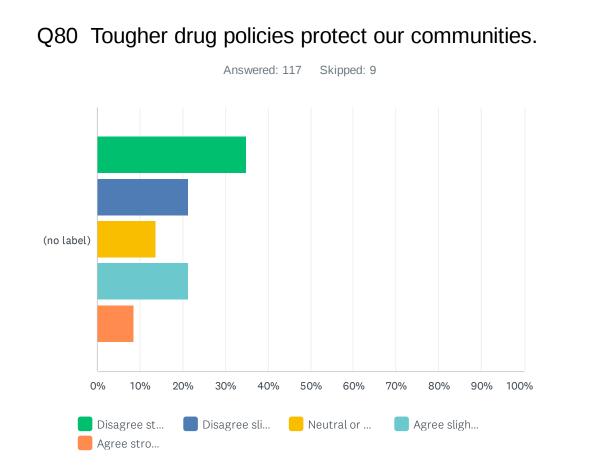
Q78 Strict drug laws and harsh penalties deter drug use.

	DISAGREE STRONGLY	DISAGREE SLIGHTLY	NEUTRAL OR NO OPINION	AGREE SLIGHTLY	AGREE STRONGLY	TOTAL	WEIGHTED AVERAGE
(no label)	51.28% 60	20.51% 24	2.56% 3	20.51% 24	5.13% 6	117	2.08



Q79 Criminalization does not deter hard drug use.

	DISAGREE STRONGLY	DISAGREE SLIGHTLY	NEUTRAL OR NO OPINION	AGREE SLIGHTLY	AGREE STRONGLY	TOTAL	WEIGHTED AVERAGE
(no label)	1.71% 2	18.80% 22	2.56% 3	23.08% 27	53.85% 63	117	4.09



NEUTRAL OR NO

13.68%

16

OPINION

AGREE

SLIGHTLY

21.37%

25

AGREE

STRONGLY

8.55%

10

DISAGREE

STRONGLY

35.04%

41

(no

label)

DISAGREE

SLIGHTLY

21.37%

25

WEIGHTED

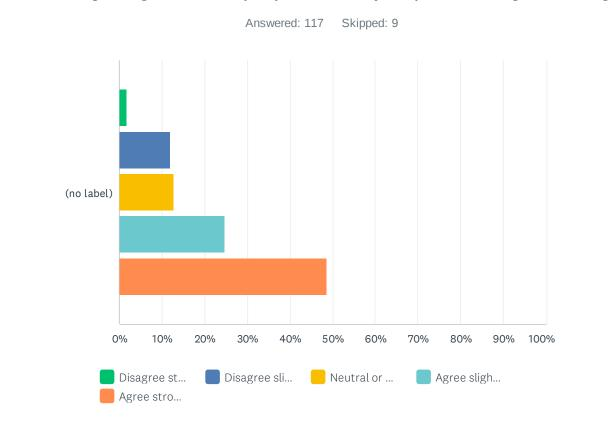
AVERAGE

2.47

TOTAL

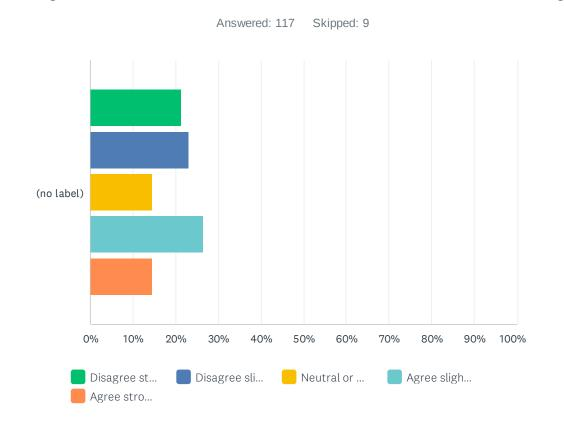
117

Q81 Punishing drug users disproportionately impacts marginalized groups.



	DISAGREE STRONGLY	DISAGREE SLIGHTLY	NEUTRAL OR NO OPINION	AGREE SLIGHTLY	AGREE STRONGLY	TOTAL	WEIGHTED AVERAGE
(no label)	1.71% 2	11.97% 14	12.82% 15	24.79% 29	48.72% 57	117	4.07

Q82 Drug users should be forced into treatment for their own good.

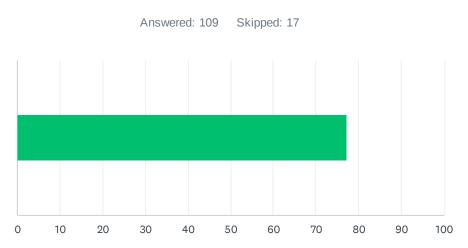


	DISAGREE STRONGLY	DISAGREE SLIGHTLY	NEUTRAL OR NO OPINION	AGREE SLIGHTLY	AGREE STRONGLY	TOTAL	WEIGHTED AVERAGE
(no label)	21.37% 25	23.08% 27	14.53% 17	26.50% 31	14.53% 17	117	2.90

Q83 You've made it through all the statements about drug policies at this point. Some have been supportive of harm reduction policies while others expressed support for more criminalized approaches. Are there any considerations about drug policies -- whether positive or negative -- that you felt we missed as you went through the items? Any other comments about the survey you would care to make?

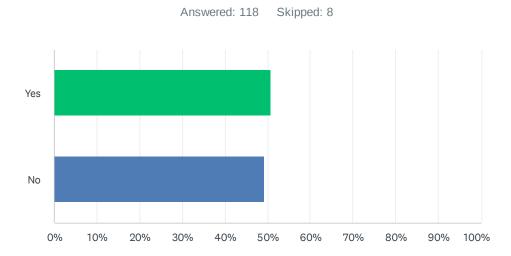
Answered: 58 Skipped: 68

Q84 The statements above ask in different ways how you feel about different drug policies. But overall, would you say that you favour more criminalizing approaches to illicit drug use or more harm reduction approaches? Please indicate on the sliding scale below where you would place yourself.

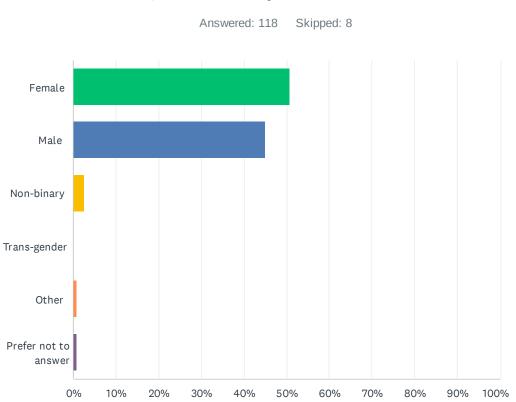


ANSWER CHOICES	AVERAGE NUMBER	TOTAL NUMBER	RESPONSES
	77	8,423	109
Total Respondents: 109			

Q85 Has anyone close to you (a family member or someone else close to you) ever been dealing with issues of drug addiction?

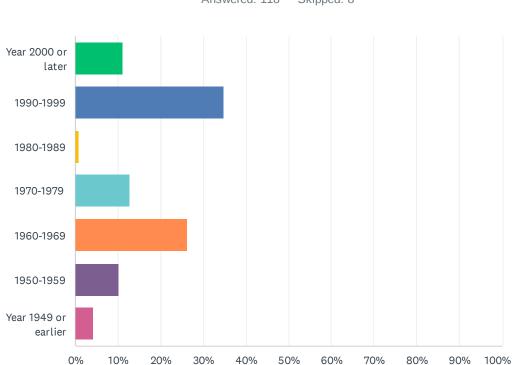


ANSWER CHOICES	RESPONSES	
Yes	50.85%	60
No	49.15%	58
TOTAL		118



ANSWER CHOICES	RESPONSES	
Female	50.85%	60
Male	44.92%	53
Non-binary	2.54%	3
Trans-gender	0.00%	0
Other	0.85%	1
Prefer not to answer	0.85%	1
TOTAL		118

Q86 What is your Gender?

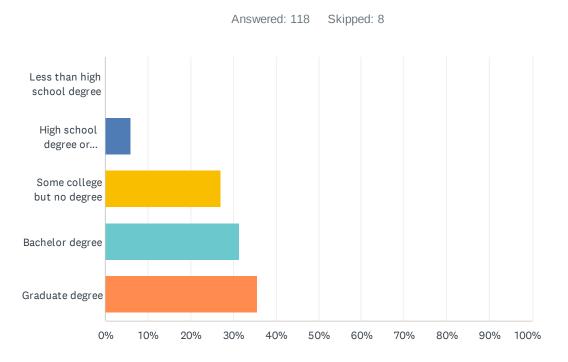


ANSWER CHOICES	RESPONSES	
Year 2000 or later	11.02%	13
1990-1999	34.75%	41
1980-1989	0.85%	1
1970-1979	12.71%	15
1960-1969	26.27%	31
1950-1959	10.17%	12
Year 1949 or earlier	4.24%	5
TOTAL		118

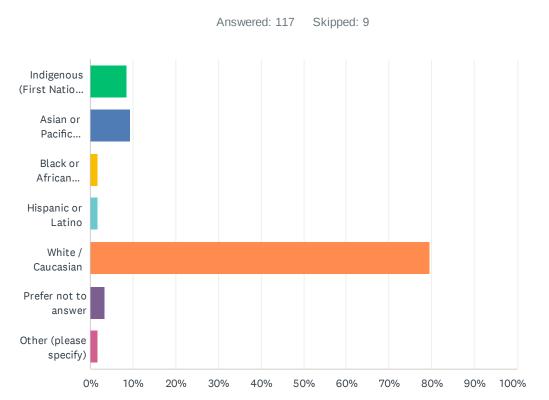
Q87 When were you born?

Answered: 118 Skipped: 8

Q88 What is the highest level of school you have completed or the highest degree you have received?



ANSWER CHOICES	RESPONSES	
Less than high school degree	0.00%	0
High school degree or equivalent (e.g., GED)	5.93%	7
Some college but no degree	27.12%	32
Bachelor degree	31.36%	37
Graduate degree	35.59%	42
TOTAL		118



Q89 What is your ethnicity? (Please select all that apply.)

ANSWER CHOICES	RESPONSES	
Indigenous (First Nations, Metis, Inuit)	8.55%	10
Asian or Pacific Islander	9.40%	11
Black or African American	1.71%	2
Hispanic or Latino	1.71%	2
White / Caucasian	79.49%	93
Prefer not to answer	3.42%	4
Other (please specify)	1.71%	2
Total Respondents: 117		